







#### A viable site



#### Applying for Grant Funding



Extra care 74

Dementia 24 in two households

Over 55's 20

Bungalows 06

TOTAL 124 units



#### Plotting the Constraints to Development



#### Learning from Others



#### Developing a Brief



#### **Public Consultation**





#### The Mix

Extra care / affordable rent
One bed flats 30no.
One bed plus 33no.
Two bed flats 38no.

Independent Living / shared ownership

Two bed flats 21no.

Total 122







## **Ground Floor** ALAMEIN ROAD

### First Floor 器 器 器


#### **Elevational Treatment**

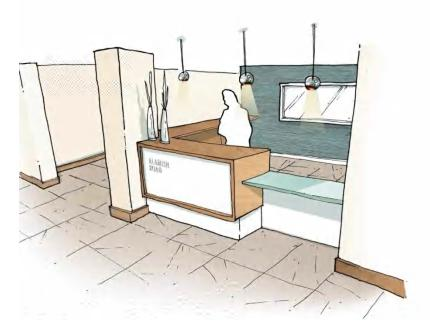


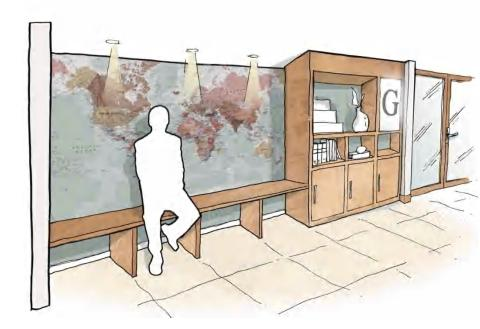
#### **Elevational Treatment**



#### Interior Design









Landscape



#### Planning - Hollymere, Ellesmere Port; Cheshire extra care PFI
























## PRP Ground Floor

#### Awards Contact Details

Brick Awards

Graham Locke 0781 842 3182 G.Locke@prp-co.uk

Shortlisted Residential Category 2015

**Knowsley Business & Regeneration Awards 2015** 

Winner Best Residential

**RICS NW Awards** 

Winner Best Residential
Shortlisted Regeneration Project

**RICS National Awards** 

Shortlisted Best Residential

**Civic Trust Awards 2016** 

Winner Regional Award

**Housing Innovation Awards** 

Shortlisted Most Innovative Supported Housing Scheme





Housing Awards Architectural Review

Top Sixty Developments Inside Housing

